

## LOOP STAND ROUND



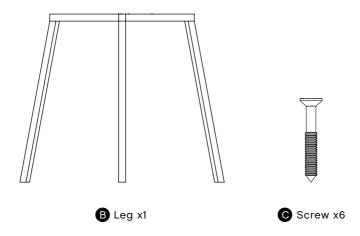
DESIGN BY LEIF JØRGENSEN

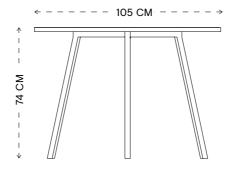


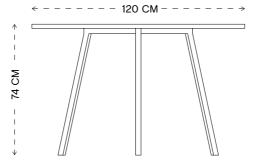


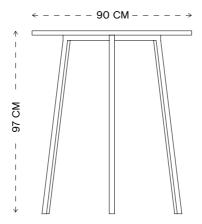


A Tabletop x1

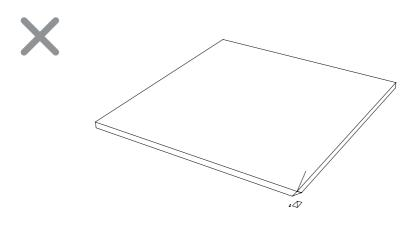


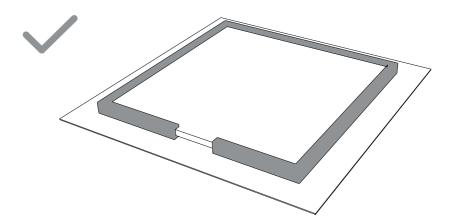




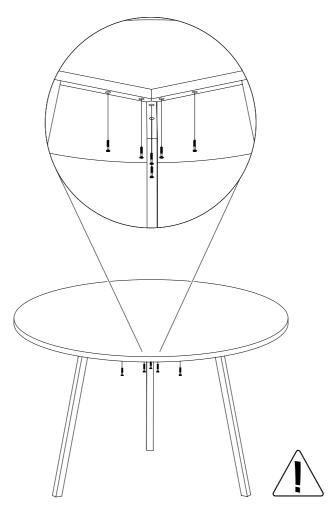


Protect the table top from scratches and other damage while assembling.





Place the trestles standing upright and center the tabletop on it. Insert the  $\bigcirc$  parts, screwing them through the trestles and into the tabletop.



**NOTICE** 

Make sure the table is upright when mounting the base.

## Done!



Our Care & Maintenance offers guidance for optimal maintenance of your HAY product. It includes advice and instructions on cleaning and caring for specific materials to prolong the life of your furniture.



Please find our Care & Maintenance guide by scanning the QR code



You can find more relevant information on Loop Stand Round by scanning the QR code

You can also find the same information here hay.dk/downloads

		ı
		ı
		ı
		ı
		ı
		ı
		ı
		ı
		ı
		ı
		ı



Havnen 1 8700 Horsens Denmark +45 3164 6000 / hay@hay.com

