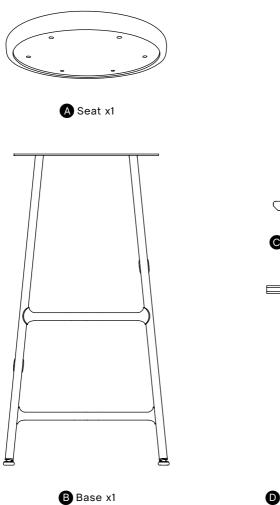
## **CORNET BAR STOOL**



**DESIGN BY JONAS TRAMPEDACH** 

HAY







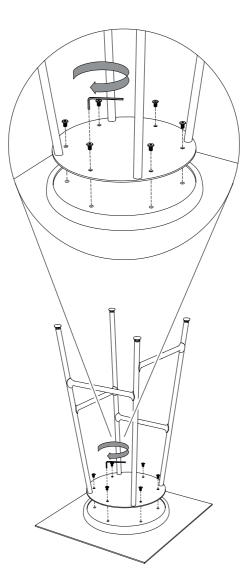


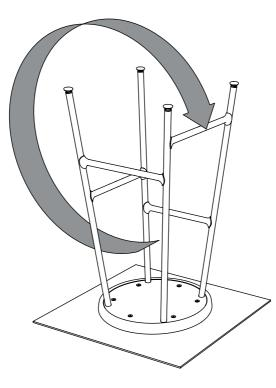


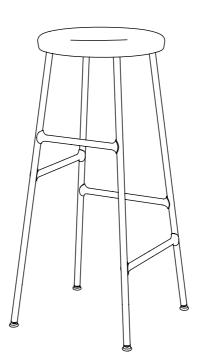
iD

Protect the stool from scratches and other damage while assembling.

Place the seat upside down, with the holes facing upwards. Fasten the seat to the frame by inserting part through part and into part , as indicated.Tighten the screws with the Allen key (). We recommend retightening the screws after one month of use and whenever needed.









Our Care & Maintenance offers guidance for optimal maintenance of your HAY product. It includes advice and instructions on cleaning and caring for specific materials to prolong the life of your furniture.



Please find our Care & Maintenance guide by scanning the QR code



You can find more relevant information on Cornet Bar Stool by scanning the QR code

You can also find the same information here hay.dk/downloads

Havnen 1 8700 Horsens Denmark +45 3164 6000 / hay@hay.com

www.hay.com

